





LOCATION

Aberfeldy is a popular tourist town located approximately 28 miles north west of Perth and 15 miles south west of Pitlochry.

Aberfeldy is located on the River Tay close to Loch Tay. The nearest rail facility can be found at Pitlochry which lies on the Perth to Inverness route.

The subjects are located within a mixed residential/commercial location a short distance from the centre of Aberfeldy.

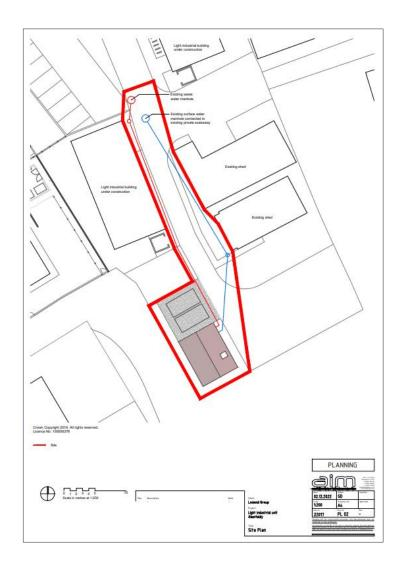
The subjects lie adjacent to a modern residential development being undertaken by Lomond Group and adjacent to the main industrial/commercial estate within Aberfeldy.

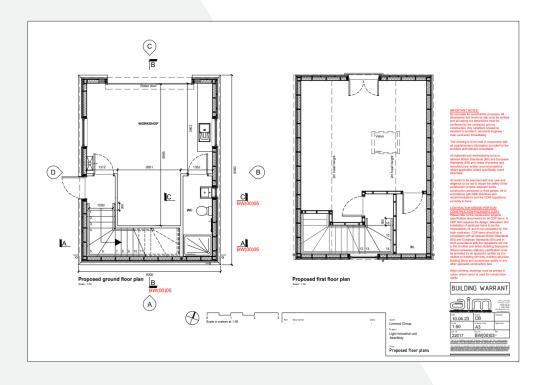
DESCRIPTION

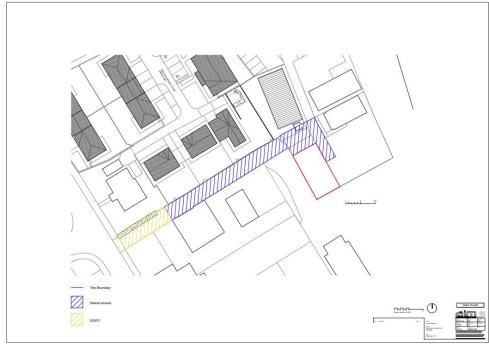
The subjects comprise a new build light industrial unit planned over ground and first floor. The property is constructed with a timber frame kit on a 1.2m concrete block wall, is fully insulated and with pitched roof over.

The ground floor provides open plan workshop space with W.C. and accessed via a vehicular roller door. Internal stairs provide access to first floor accommodation which can be utilised for a variety pf purposes.

ACCOMMODATION	SQ. M.	SQ. FT.
Ground Floor	37.24	400
First Floor	37.24	400
TOTAL	74.48	800







TERMS

Our client is inviting offers in excess of £215,000 for their heritable interest.

VAT

Prices are quoted exclusive of VAT (if applicable).

RATEABLE VALUE

To be assessed.

EPC

Available upon request.

LEGAL COSTS

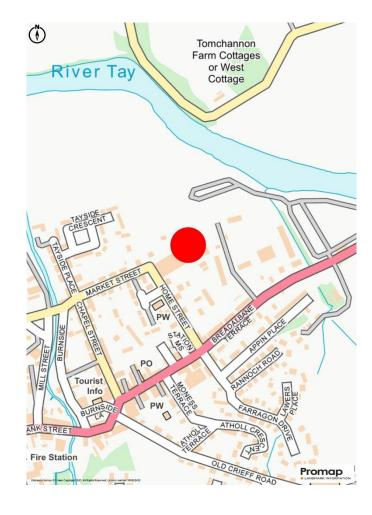
Each party to bear their own legal costs in connection with this transaction.

MONEY LAUNDERING

The money laundering, terrorist financing and transfer of funds (information on the payer) regulations 2017 came into force on the 26th June 2017. This now requires us to conduct due diligence not only on our client but also and any purchasers or occupiers. Once an offer has been accepted, the prospective purchaser(s)/occupier(s) will need to provide, as a minimum, proof of identity and residence and proof of funds for the purchase, before the transaction can proceed.

VIEWING/FURTHER INFORMATION

Strictly by appointment with the sole agent.



For further information or viewing arrangements please contact the sole agents:

Shepherd Chartered Surveyors 2 Whitefriars Crescent, Perth, PB2 0PA Jonathan Reid – <u>i.reid@shepherd.co.uk</u> – Tel. 01738 638188



